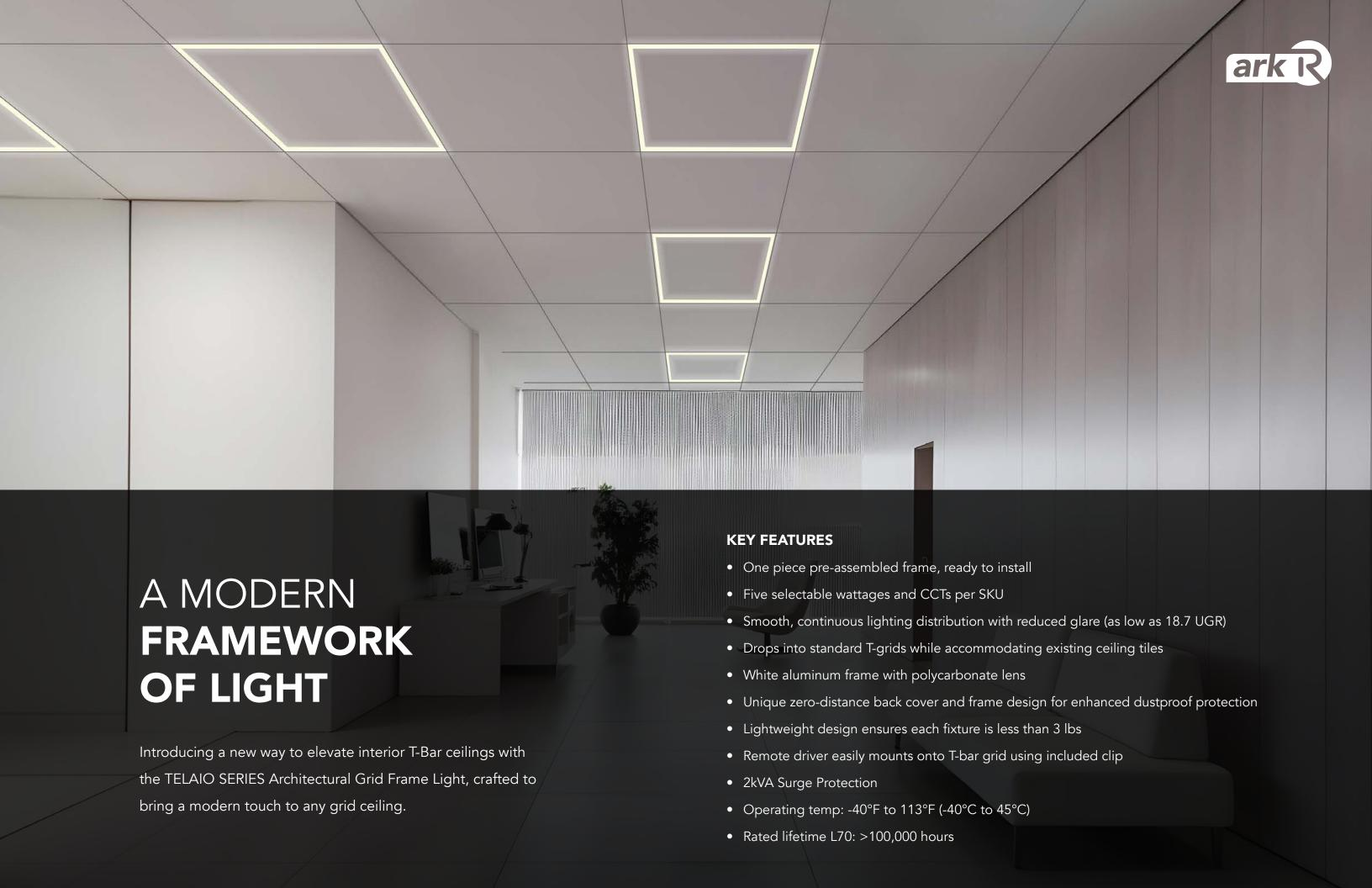






ARCHITECTURAL GRID FRAME LIGHTS



ILLUMINATIONTHAT FITS

The pre-assembled design of the TELAIO Series Grid Frame Light ensures quick and seamless integration into standard grid systems, offering an innovative solution with smooth, fully luminous light distribution. Designed to fit perfectly within T-bar ceilings while accommodating the existing acoustic tile on top, it's the ultimate blend of efficiency and sophistication.





OFFICES

Provide uniform and glare-free illumination that creates productive environments to support employee wellbeing and inspire collaboration.


RETAIL & HOSPITALITY

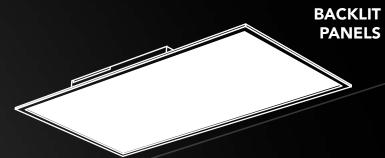
Create welcoming spaces that keep guests coming back, while the pre-assembled form factor minimizes downtime during renovations or new construction.


HEALTHCARE FACILITIES

Transform medical environments with a luminous surface that eliminates harsh shadows and radiates consistent light distribution, elevating both patient care and staff performance.

A MODERN ALTERNATIVE FOR T-BAR CEILINGS







R35111

GRID FRAME LIGHTS

- One piece pre-assembled frame is ready to install, out-of-the-box
- Designed to drop into standard T-Bar ceilings and accommodate existing ceiling tiles
- Smooth, continuous light with reduced glare provides a functional, aesthetic solution



R35113

ARCHITECTURAL GRID FRAME LIGHTS

Order#	Model	Size	Wattage	Voltage	ССТ	Lumens
R35111	RENO-14GFL-DV-MCCT-MW	1'x 4'	20/25/20/35/40W	120-347V	30/35/40/50/6500K	up to 5,200 lm
R35112	RENO-22GFL-DV-MCCT-MW	2'x2'	20/25/20/35/40W	120-347V	30/35/40/50/6500K	up to 5,200 lm
R35113	RENO-24GFL-DV-MCCT-MW	2'x4'	30/35/40/45/50W	120-347V	30/35/40/50/6500K	up to 6,450 lm



ACCESSORIES

Order#	Model	Description
R83001	RENO-EM-H15	External Mount Emergency Driver, 15W Output, ≥90 Minutes Operating Time

TELAIO Series – Architectural Grid Frame Lights



